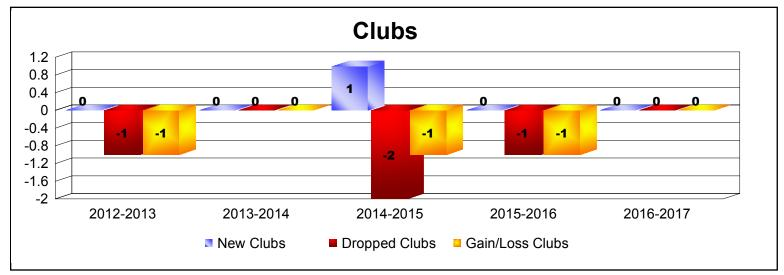
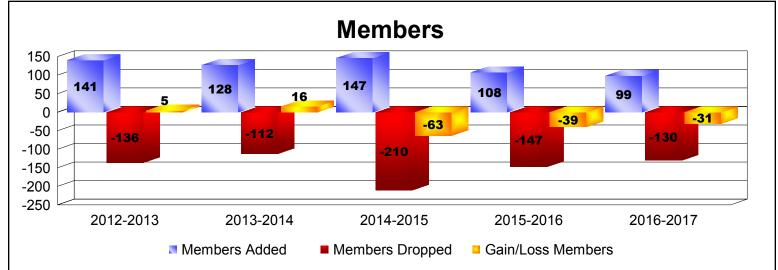
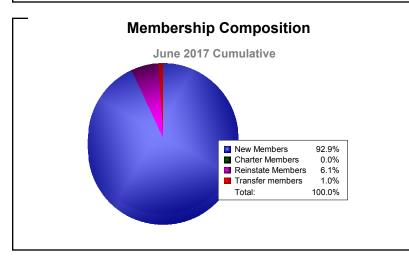
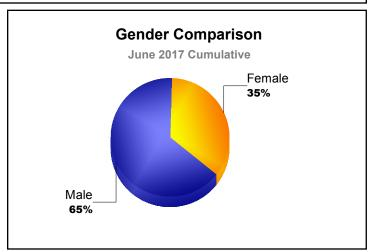
District 6 W As of June 2017 Cumulative

Year	New Clubs	Dropped Clubs	Gain/ Loss Clubs	New Members	Charter Members	Reinstate Members	Transfer Members	Total Member Added	Total Members Dropped	Gain/ Loss Members
2012-2013	0	-1	-1	125	0	7	9	141	-136	5
2013-2014	0	0	0	119	0	5	4	128	-112	16
2014-2015	1	-2	-1	79	24	7	37	147	-210	-63
2015-2016	0	-1	-1	85	0	5	18	108	-147	-39
2016-2017	0	0	0	92	0	6	1	99	-130	-31
Average	0	-1	-1	100	5	6	14	125	-147	-22









MBR0065 Page 1 of 1 7/21/2017 12:52:27PM